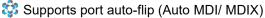


🏥 16x 100Mbps auto-sensing RJ45 ports, 2x 10/100/1000M Combo ports

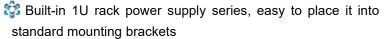


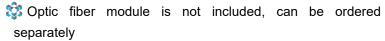
🔯 Uplink port: 1.25Gbps Combo fiber interface

Maximum power consumption: 12W

💸 Adopts store-and-forward architecture

😭 Features with fanless, natural cooling, small, compact and quiet design, suitable for desktop or wall mounting





Remote Web interface for Switch management













Product Description

This KRN-SW-SM-1620 switch provides a network point for data transmission. All the 16 Ethernet ports can be connected with 10/100Mps quickly, and the uplink port is 1.25Gbps fiber interface. The switch features simple and reliable design, automatic identification Ethernet requirements, duplex and high-speed.

This cost-effective switch provides network layout need to simplify wireless access point (AP) and IP-based surveillance cameras network cameras in order to install in commercial network and home network. It is ideal choice for those want to deploy a small commercial network and home network that use wireless access point (AP) and IP-based surveillance cameras.

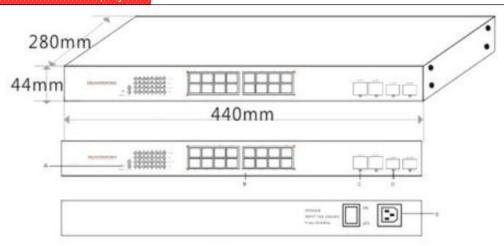


Technical Specification

Product Name	Managed Ethernet Switch with 16 10/100M Ports and 2 Gigabit Combo Ports	
Product Model	KRN-SW-SM-1620	
Connector	16x 10/100M copper cable RJ45 ports(all ports support MDI/MDIX) + 2x 10/100/1000M Combo ports	
Transfer Mode	Store-And-Forward	
Network Medium	10BASE-T: Cat3,4,5 UTP(≤100 meter) 100BASE-TX: Cat5 or later UTP(≤100 meter) Single mode(9/125um) optical transmission, transmission distance: 25km(double optical default, single optical alternative)	
Performance Specifications	Bandwidth: 8.8Gbps (non-blocking) Network Latency (100 to 100M bps): maximum delay less than 20 microseconds Packet Buffer Memory: 96KB Address Database Size: 1,000 MTBF: 190,000 hours (about 21 years)	
Network Protocols and Standards	IEEE 802.3i 10BASET IEEE 802.3u 100BASETX IEEE 802.3x Flow Control	
LEDs Status	System: power supply Every Port: connecting, Ethernet working status	
Power Consumption	12W	
Dimensions	Dimensions: 440x275x44.5mm	
Working Environment	Operating Temperature: 0 ° ~ 55 ° C Storage Temperature: -20 ° ~ 75 ° C Humidity: 10% ~ 90%, non-condensing Storage Humidity: 10% ~ 95%, non-condensing Working Altitude: 3000 m (10,000 ft) Storage Altitude: 3,000 m (10,000 ft)	
Radiation	CE mark, commercial FCC Part 15 Class B VCCI Class B EN 55022 (CISPR 22), Class B	
Safety	CE Mark ,commercial CE/LVD EN60950	
Warranty	2 year warranty	



Product Dimension Display



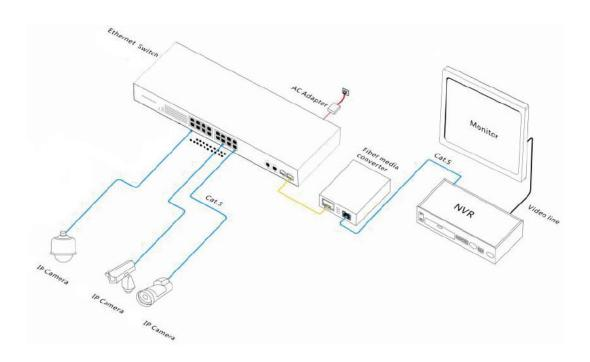
A: Working LED indicator

B:16 Port

C/D: Gigabit TP/SFP Combo Port

E:100-240VAC,50/60Hz

Product Usage Display





Product Ordering Information

Product Model: KRN-SW-SM-1620

Product Description:

16x 10/100M Ethernet ports + 2x gigabit Combo ports Managed Ethernet Switch

Product Packing Lists

Packing List	Managed Ethernet Switch with 16 10/100M Ports and 2 Gigabit Combo Ports KRN-SW-SM-1620
	Power Cable
	User Guide
	Warranty Card